

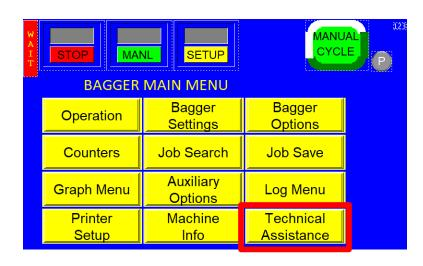
Document: #HT000190

**Document Title: Activate the Accumulating Funnel** 

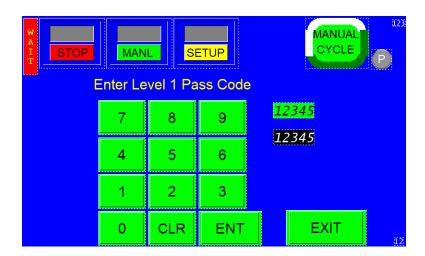
Product(s): T-1000

**Procedure:** 

Go to Main Menu Press Technical Assistance



Enter Code 1001 Press ENT



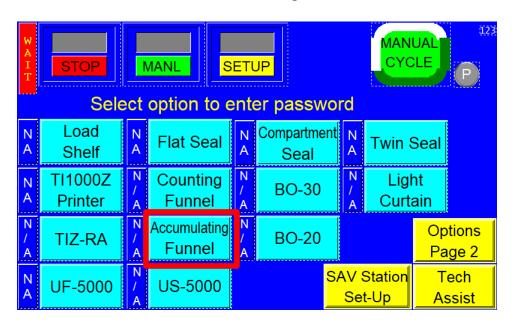
Page 1 of 7



## **Press Option Pass Codes**

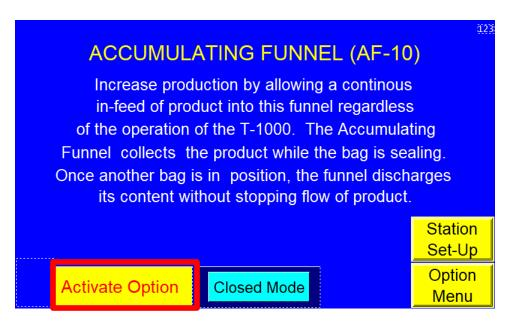


## Select Accumulating Funnel

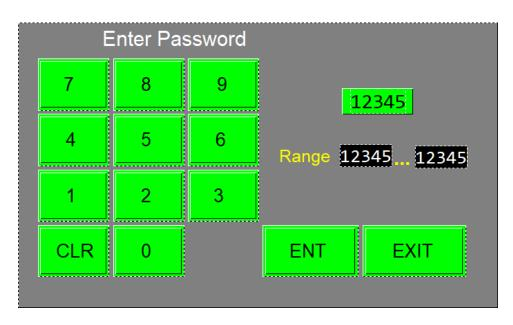




## **Press Activate**

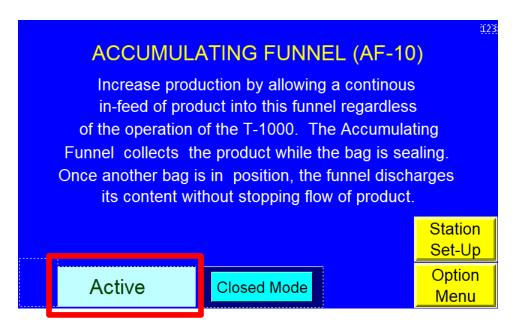


Enter Code 1201

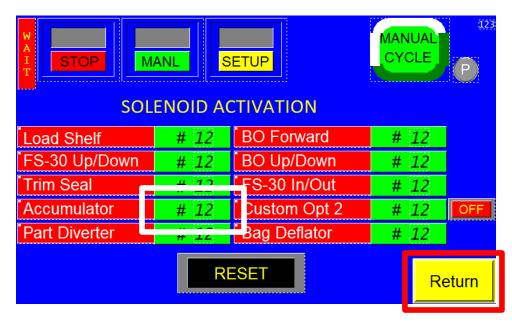




The Yellow Button labeled Activate Option should now display Active.



Press Yellow Button Station Set-Up

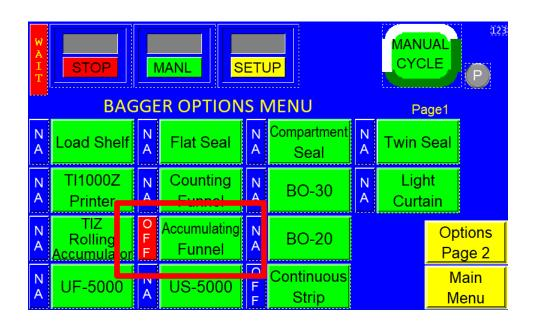


Press the Green Button next to Accumulator and assign a valve number for the Accumulator.

Call Advanced-Poly for assistance with valve assignments.

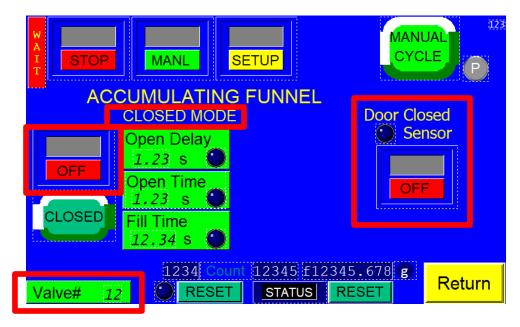
Press the Yellow Button labeled Return.





The Green Accumulating Button should display Red OFF to the left side of the button.

Press the Green Accumulating Funnel Button



Accumulating Screen should say CLOSED MODE

Press the Red OFF Button to turn the Green Accumulating ON (Green)

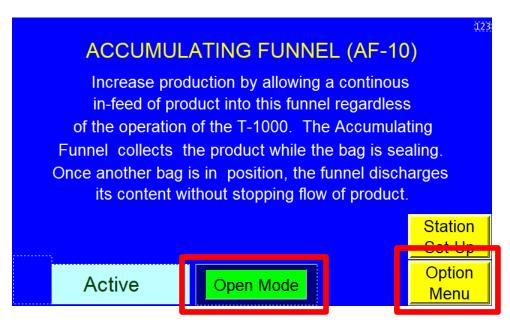


Press the Door Closed Sensor Red OFF Button to turn the Door Closed Sensor ON (Green)

The Green Valve# Button should display the Valve # assigned in the previous step

Press the Green Open Delay Button and enter .03
Press the Green Open Time Button and enter 0.75
The Green Fill Time Button should display the Fill Time already enter when setting-up the bagger

To switch the Accumulating Funnel to OPEN MODE Repeat Steps 1 – 4

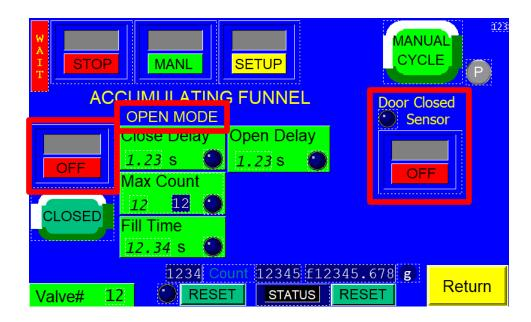


Press the Blue Closed Mode Button the switch to Open Mode

Press the Yellow Option Menu Button

Press the Green Accumulating Funnel Button





Accumulating Screen should say OPEN MODE

Press the Red OFF Button to turn the Green Accumulating ON (Green)

If the Door Closed Sensor is ON press the Green ON Button to turn the Door Closed Sensor OFF (RED)

## NOTE: The CLOSED DOOR SENSOR <u>MUST</u> be OFF in order for the bagger to Cycle when operating the Accumulating Funnel in OPEN MODE

The Green Valve# Button should display the Valve # assigned in the previous step

Press the Green Closed Delay Button and enter .03
Press the Green Open Delay Button and enter 0.5
The Green Fill Time Button should display the Fill Time already enter when setting-up the bagger

The Green Max Count Button is normally set to 0 unless using a Counting Funnel

Max Count is used to limit the number of pieces of product being held in the Accumulating Funnel to avoid the product bridging in the Accumulating Funnel.