

Document: #HT000011

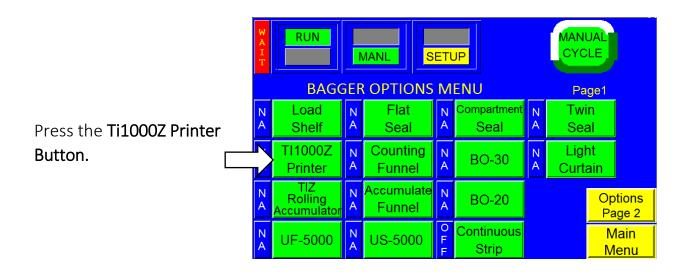
**Document Title: Load Stored Labels** 

Product(s): T-1000

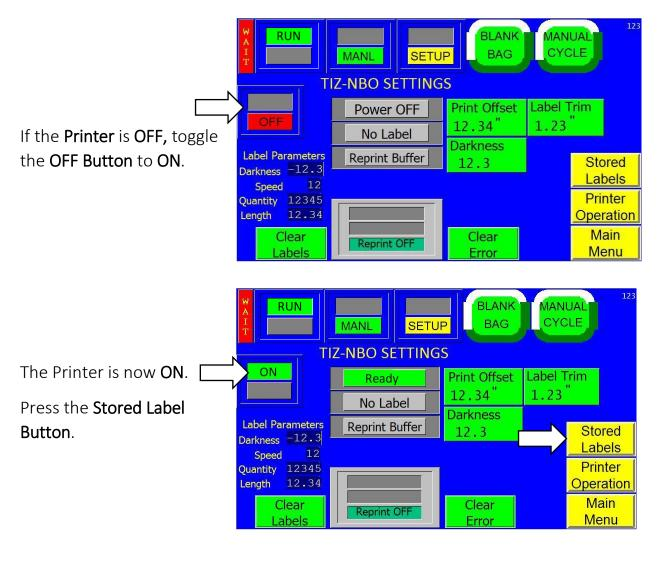
## Procedure:

From the **Bagger Main** Menu, toggle the STOP Button to START, then press the Options Button.

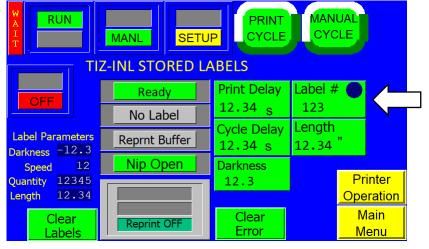
T	STOP MANL SETUP BAGGER MAIN MENU				
	Operation	Bagger Settings	Options		
	Counters	Job Search	Job Save		
	Graph Menu	Auxiliary Options	Log Menu		
	Printer Setup	Machine Info	Technical Assistance		



## How To Service Documents from APPI



Press the Label # Button, and a Key Pad is displayed. Enter 001, then press ENTER.



## How To Service Documents from APPI

